

## TCI Subscriptions – Bring Science Alive!

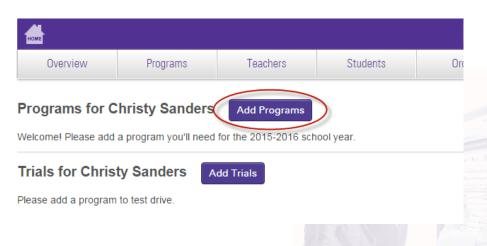
To access TCI Subscriptions please go to www.teachtci.com and click on "Teacher Sign-in"



Use the following access code and your school email to create your account:

## 3wv6r5v

Choose the grade level of the program you are teaching by clicking on "Add Program" button.



Kindergarten - Bring Science Alive! Exploring Science Practices Grade Kindergarten

1st Grade - Bring Science Alive! Exploring Science Practices Grade 1

2<sup>nd</sup> Grade – Bring Science Alive! Exploring Science Practices Grade 2

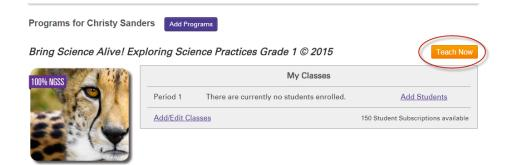
3<sup>rd</sup> Grade – Bring Science Alive! Exploring Science Practices Grade 3

4<sup>th</sup> Grade - Bring Science Alive! Exploring Science Practices Grade 4

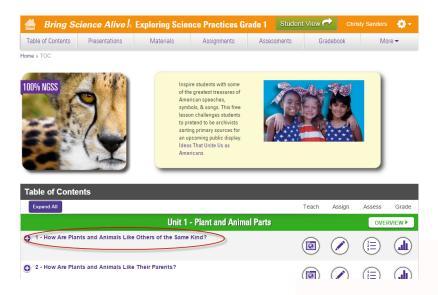
5<sup>th</sup> Grade – Bring Science Alive! Exploring Science Practices Grade 5



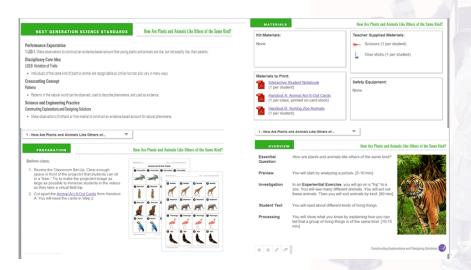
## Once the program is selected click on the orange "Teach Now" button.



For planning click on the title of the lesson you want to look at. This will automatically open the "Presentation" that teachers will use to plan and teach the lessons.

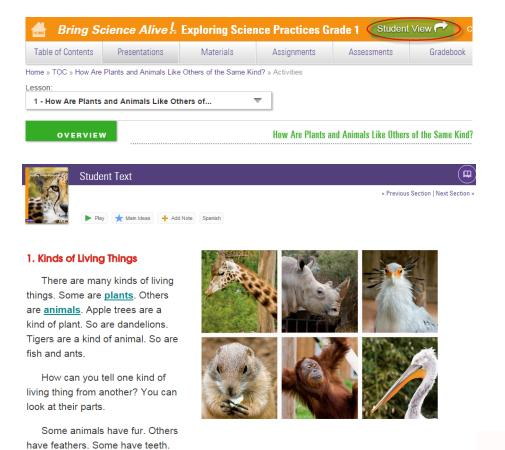


Click through to the Next Gen Standards slide, Materials slide, Preparation slide and Overview slide to see what will be taught during that lesson. The rest of the presentation will be used during teaching the lesson.





Click on "Student View" to see the student text (this is the online that matches the printed textbook.



Click on other tabs to find out more about the lessons! If you have any questions about TCI please contact: Christy Sanders, National Account Manager <a href="mailto:csanders@teachtci.com">csanders@teachtci.com</a>

Others have beaks.