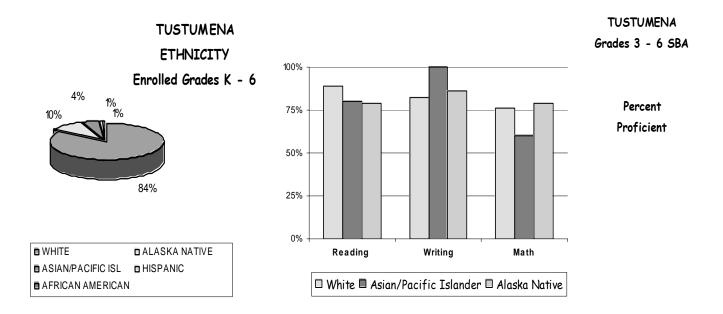
School Report Card to the Public

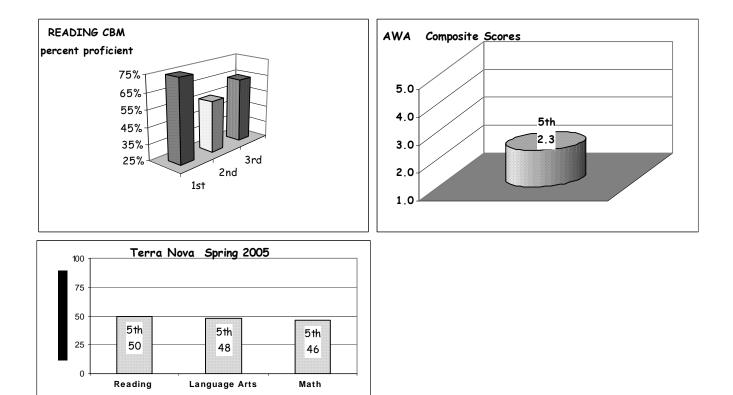


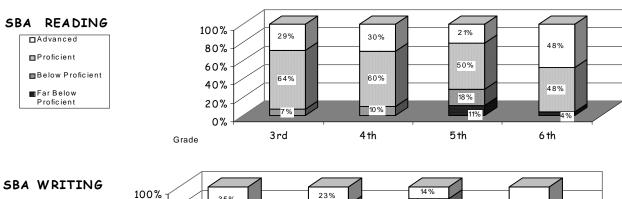
A Summary of Statistics from Kenai Peninsula Borough School District's Public Schools.

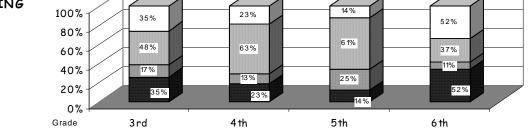
| School:      | TUSTUMENA | Grades:               | K - 6 |
|--------------|-----------|-----------------------|-------|
| School Year: | 2004/2005 | School<br>Enrollment: | 167   |
|              |           |                       |       |



| Attendance Rate                  | 92%  | % Grades K – 8 Retention Rate:     |      |
|----------------------------------|------|------------------------------------|------|
| Graduation Rate:                 | N/A  | High School Graduates              |      |
| Grades 7 -12 Dropout Rate        | N/A  | Grades 7 -12 Dropouts              |      |
| Enrollment Change                | 19%  | Enrollment Change Due to Transfers | 30%  |
| Student Survey Return Rate       | 3.6% | Parent Survey Return Rate          | 2.6% |
| Students Commenting              | 1    | Parents Commenting                 | 3    |
| School/Business Partnerships     | 3    | Community Members Commenting       | 2    |
| Average Volunteer Hours Per Week | 30   |                                    |      |









100% 17 % 23% 29% 80% 52% 52% 60% 36% 63% 40% 30% 17% 2 1% 20% 14 % 14 % 10 % 11% 0% 3rd 4th 5th 6th Grade