



CHAPMAN

Grades 3 - 8 SBA

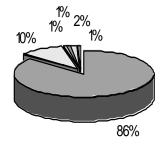
A Summary of Statistics from Kenai Peninsula Borough School District's Public Schools.

School:	Chapman	Grades:	K - 8
School Year:	2004/2005	School Enrollment:	125

100%

CHAPMAN ETHNICITY

Enrolled Grades K - 8



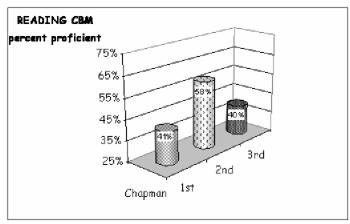
Percent Proficient

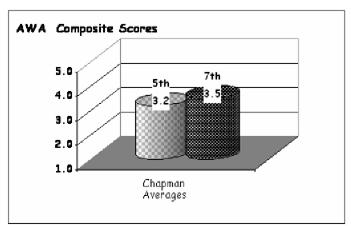
(no other ethnic group large enough to report)

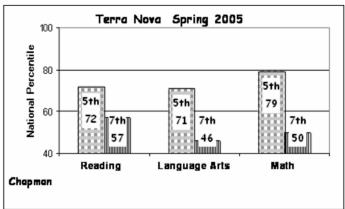
White Alaska Native

■ WHITE ■ ALASKA NATIVE ■ AM INDIAN ■ ASIAN/PACIFIC ISL ■ HISPANIC

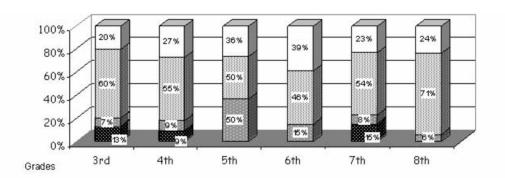
Attendance Rate	93%	Grades K - 8 Retention Rate:	0.0%
Graduation Rate:	N/A	High School Graduates	
Grades 7 -12 Dropout Rate	0.0%	Grades 7 -12 Dropouts	
Enrollment Change	-7.7%	Enrollment Change Due to Transfers	27.7%
Student Survey Return Rate	0.0%	Parent Survey Return Rate	1.6%
Students Commenting	0	Parents Commenting	0
School/Business Partnerships	0	Community Members Commenting	0
Average Volunteer Hours Per Week	25		•



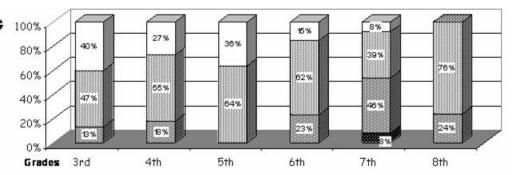








SBA WRITING 100%



SBA MATH

