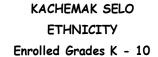
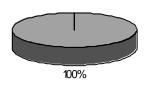




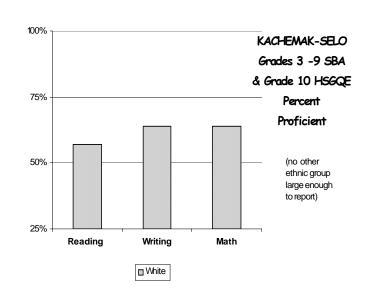
A Summary of Statistics from Kenai Peninsula Borough School District's Public Schools.

School:	KACHEMAK- SELO	Grades:	K - 12
School Year:	2004/2005	School Enrollment:	93

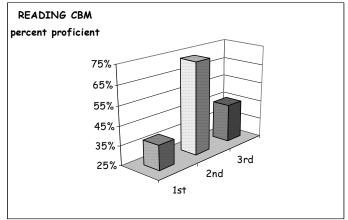


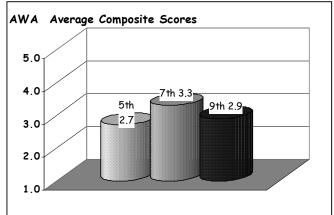


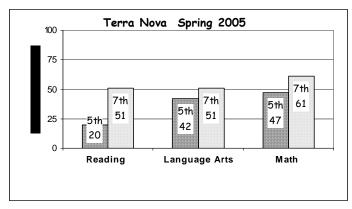
■ WHITE



Attendance Rate	92%	Grades K - 8 Retention Rate:	0.0%
Graduation Rate:	0%	High School Graduates	0
Grades 7 -12 Dropout Rate	3.6%	% Grades 7 -12 Dropouts	
Enrollment Change	6.5%	Enrollment Change Due to Transfers	16.5%
Student Survey Return Rate	udent Survey Return Rate 0% Parent Survey Return Rate		0
Students Commenting	36	Parents Commenting	21
School/Business Partnerships	0	Community Members Commenting	0
Average Volunteer Hours Per Week	1		







The number of students tested is too few to report for the following assessments:

## Standards Based Assessment HSGQE

If fewer than 5 students are tested, the results may be personally identifiable and therefore can not be reported publicly.