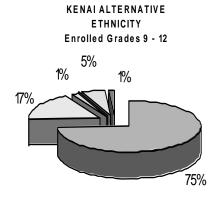


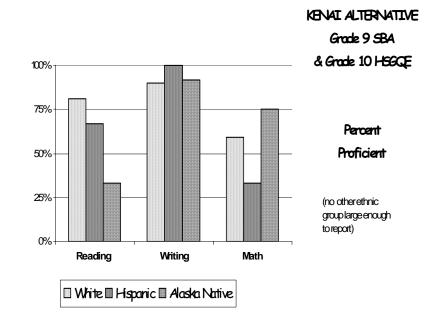


A Summary of Statistics from Kenai Peninsula Borough School District's Public Schools.

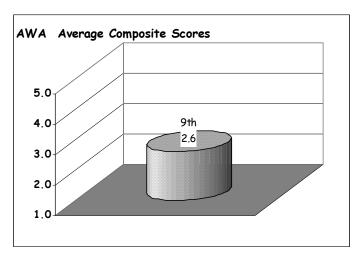
School:	KENAI ALTERNATIVE	Grades:	9 - 12
School Year:	2004/2005	School Enrollment:	68



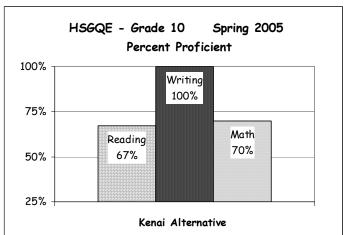
■WHITE	□ ALASKA NATIVE
□ AM INDIAN	■ ASIAN/PACIFIC ISL
□ HISPANIC	AFRICAN AMERICAN



Attendance Rate	98%	Grades K - 8 Retention Rate:	N/A
Graduation Rate:	26%	High School Graduates	19
Grades 7 -12 Dropout Rate	65%	Grades 7 -12 Dropouts	32
Enrollment Change	-40%	Enrollment Change Due to Transfers	83%
Student Survey Return Rate	0.7%	Parent Survey Return Rate	6%
Students Commenting	1	Parents Commenting	9
School/Business Partnerships	5	Community Members Commenting	0
Average Volunteer Hours Per Week	19		

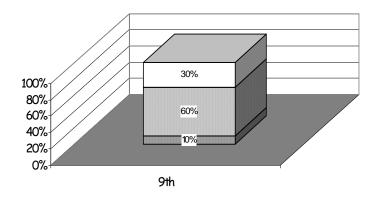


Grade

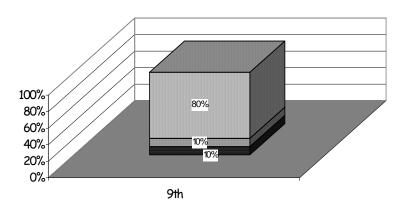


SBA READING





SBA WRITING



SBA MATH

Grade

Grade

