## Kenai Peninsula Borough School District Budget Development

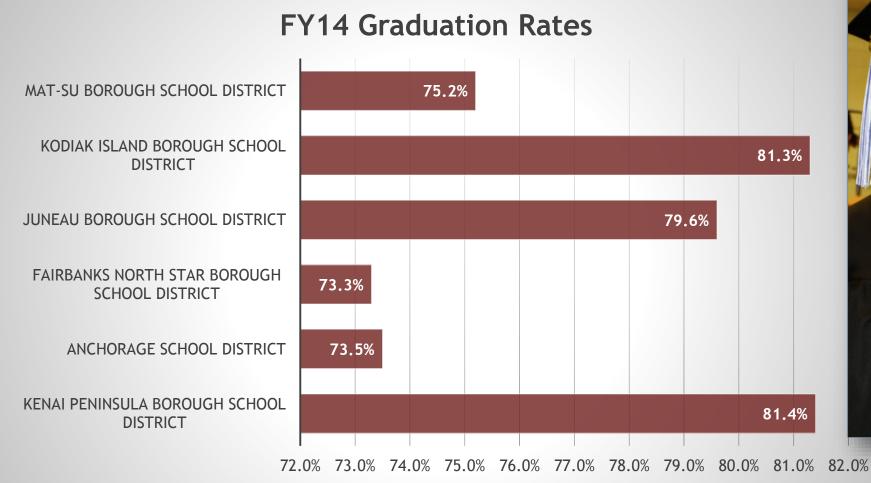
Sean Dusek, Superintendent Dave Jones, Assistant Superintendent of Instructional Support October 15, 2015





The mission of the Kenai Peninsula Borough School District is to develop productive, responsible citizens who are prepared to be successful in a dynamic world.


## **Graduation Rate Comparisons** Large Alaska School Districts





## Start of the Ongoing FY17 Budget Process

- Where does the money come from?
- Where does the money go?
- Balancing a budget using reserves
- Expected challenge of balancing our FY17 Budget
- Site work time to discuss revenues and expenditures



## **Meeting Format and Protocol**

- Main purpose of this meeting is to gather site input to help guide budget development
- MS Lync has a messaging option sites received directions
- Send emails to <u>lolson@kpbsd.org</u> during this meeting
- Suggestions will be recorded and compiled
- Information presented at School Board work session on November 3 - public is invited and encouraged to attend
- Subsequent meetings are part of the budget development process

## **Revenue: What is the Difference?**

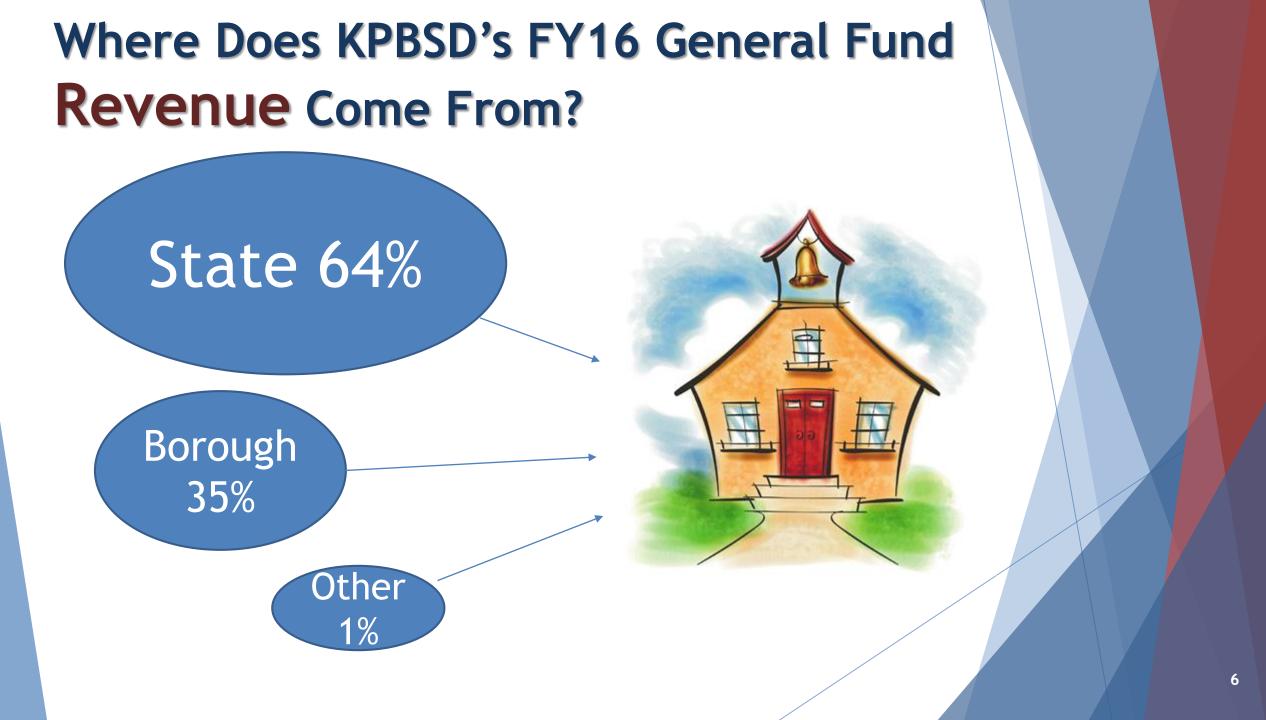
### **Special Revenue Funds**

- Targeted funds
- Designated for specific purposes like Food Service or Pupil Transportation
- Not available for the general activities of the school district

### **General Funds**

- Operating Fund
- Board approves budget

Available for general activities of the school district

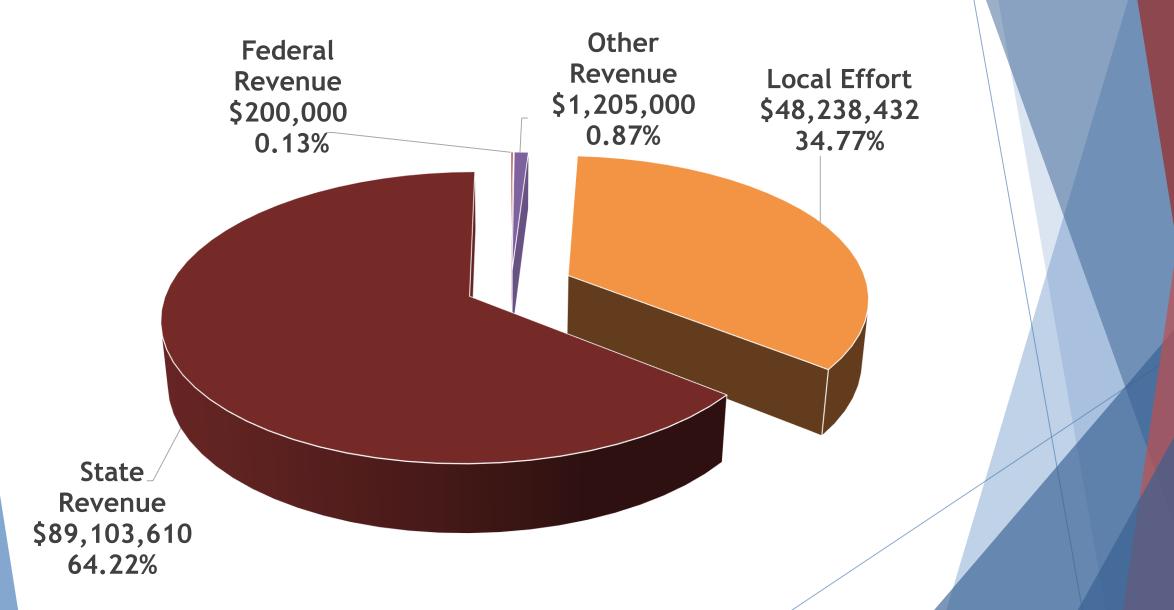


## Revenue

## Does the KPBSD Board of Education have the authority to raise revenue?

No

## FY16 Original General Fund Revenue Budget



## **Fiscal Authority**

State provides about 64% of KPBSD general fund budget.
Determined by the Legislature

KPB provides about 35% of KPBSD general fund budget.
Determined by the Borough Assembly

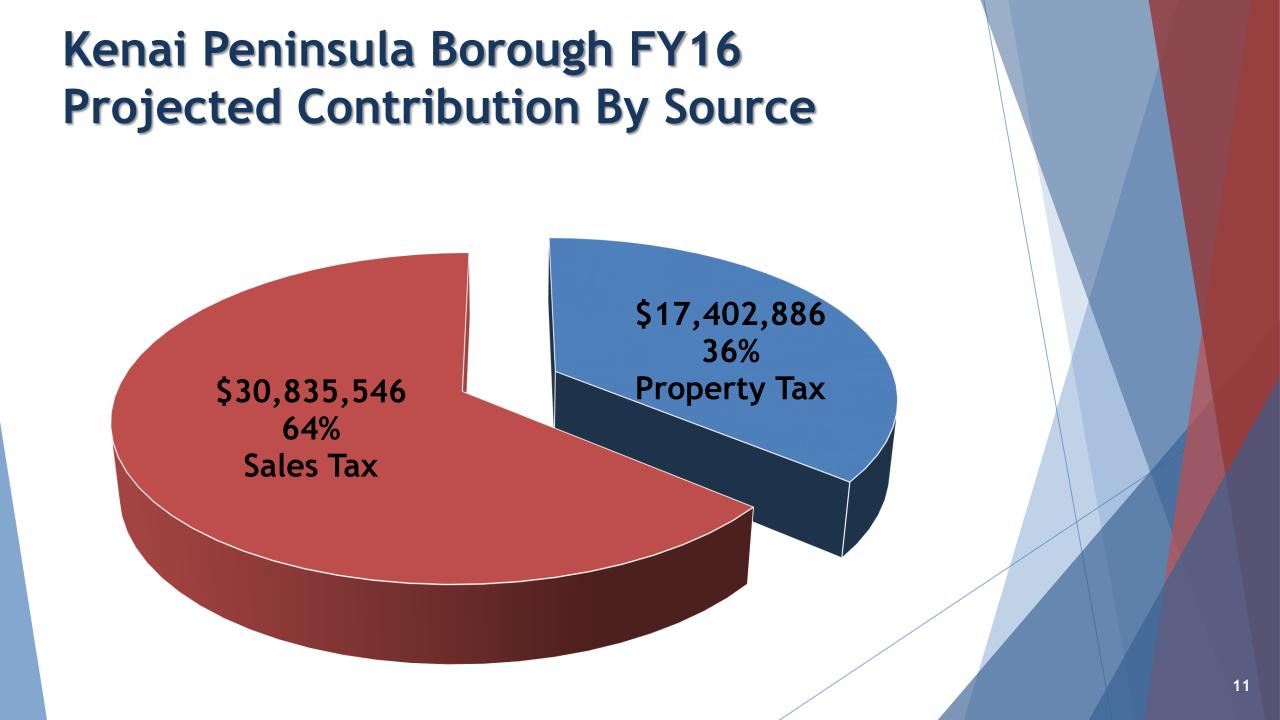
Federal and other sources provide about 1% of KPBSD general fund budget.

## Kenai Peninsula Borough (KPB) Local Contribution: Required and Allowed

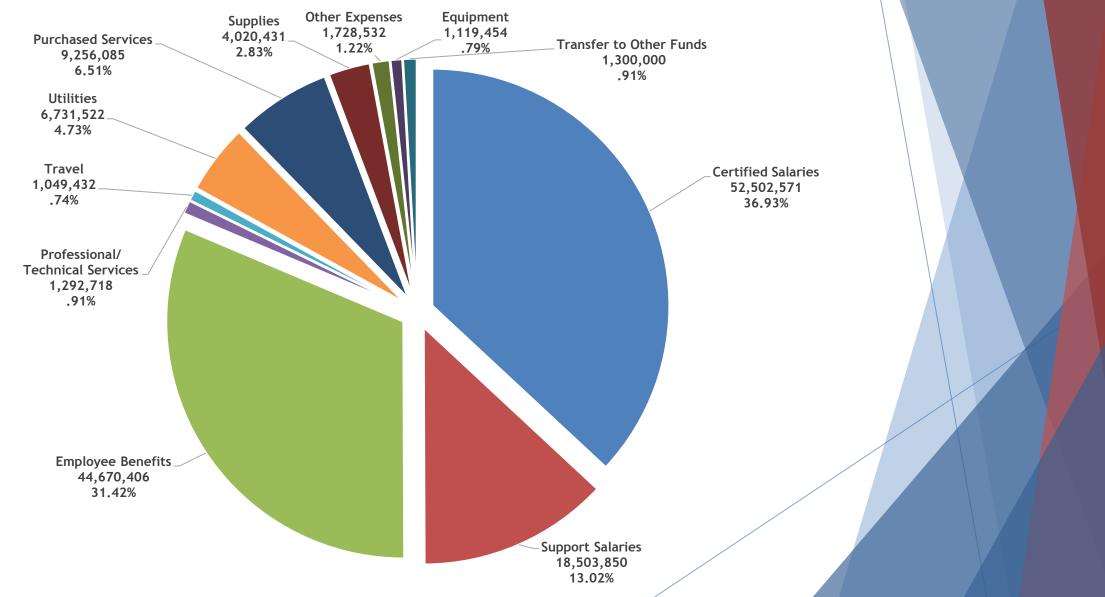


FY16 Local Contribution: \$48,238,432

#### FY16 Borough funding is the maximum allowable contribution. *Thank you!*



## FY16 Original General Fund Expenditure Budget



12

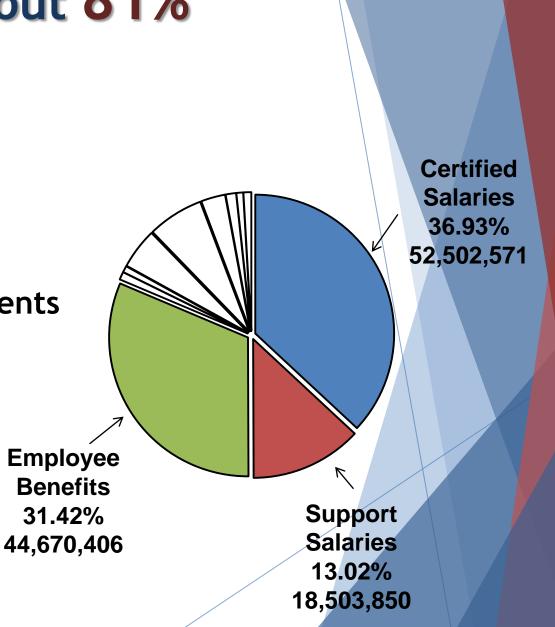
# Salaries and benefits are about 81% of FY16 Budget

- Staffing levels are determined by formulas
- Elementary K-6 Schools with 200+ students

Kindergarten1:20.5 pupil-to-teacher ratioGrades 1-31:22.5 pupil-to-teacher ratioGrades 4-61:24.5 pupil-to-teacher ratio

High School and Middle School Secondary Classroom:

1:25 pupil-to-teacher ratio



## Main General Fund Expenditure Categories besides Salaries and Benefits

#### Purchased Services

Includes In-kind services and Liability and Worker's Comp. Insurance

Professional and Technical Services

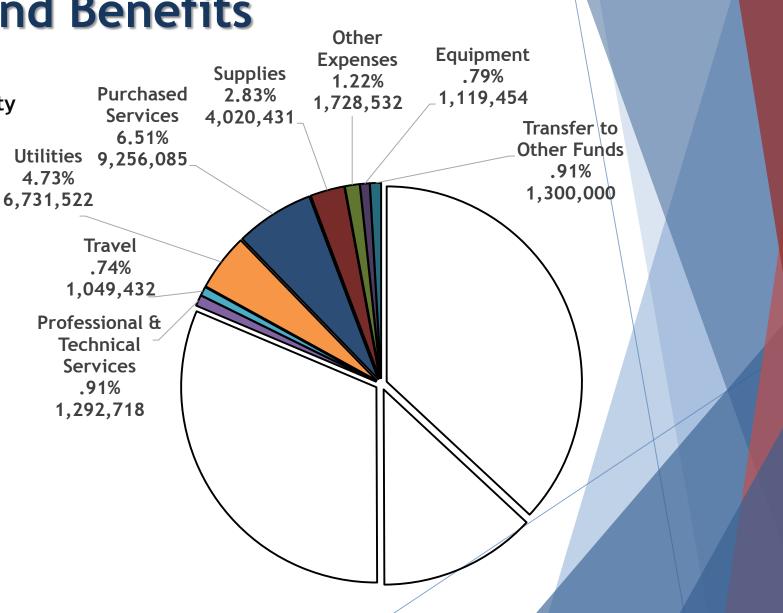
#### Utilities

Supplies

- Books
- Paper
- Software
- Custodial Supplies
- Travel

#### ► Transfer

Food Service Fund



# The FY16 Original General Fund Budget Reflects: \$138,747,042 Revenues Expenditures -142, 175, 001(\$3,427,959) **Difference =** Use of Fund Balance

## Budget Deficit Use of Fund Balance - Past Four Years

	FY12	FY13	FY14	FY15
Revenues	\$ 136,001,226	\$ 144,493,555	\$ 148,107,611	\$ 271,584,144
Expenditures	<u>138,995,990</u>	<u>145,234,534</u>	149,334,044	272,731,469
Excess (Deficiency) of Revenues over Expenditures	(2,994,764)	(740,979)	(1,226,433)	(1,147,325)

Use of Fund Balance

\$ 2,994,764 \$ 740,979 \$ 1,226,433 \$ 1,147,325

## FY15 and FY16 Reductions

#### Reductions for FY15 Budget - totaling \$1,254,000

- Reduce School Board travel \$4,000
- Reduce Technology equipment \$50,000
- Reduce Supply budgets \$50,000
- Reduce Software \$100,000
- Reduce Utilities \$250,000
- Reduce District Office Staffing (2.0 FTE) \$150,000
- Increase PTR by .5 District-Wide (8.5 FTE) \$650,000

#### Reductions for FY16 Budget - totaling \$1,425,000

- Reduce State Tournament Travel Reimbursement \$25,000
- Reduce Utility Budgets \$550,000
- Reduce Curriculum supply budget \$50,000
- Consolidate positions and efficiencies in pool operations; consolidate D/W positions -\$200,000 (2.0 FTE)
- Right-size Small Elementary Schools staffing formula to bring staff FTE and class sizes into equity with other elementary schools - \$250,000 (3.5 FTE)
- Increase PTR at Secondary level (grades 7-12) by .5 to 1:25 \$350,000 (4.0 FTE)

## Looking Ahead to our FY17 Budget

- State's fiscal climate has gotten worse we anticipate additional reductions
- We project significant use of reserves if we roll forward existing services
- Your task tonight is to offer input to the school board on where the district should prioritize expenditures
- We encourage all of our stakeholders to engage in the sustainable futures conversation
- We believe Alaska's children should be the #1 priority

# YOUR CHARGE: Provide input for School Board

### Review materials

- ►FY16 Budget Document
  - > Site budget and enrollment
- ► PDF of PowerPoint

## Discuss ideas for FY17 Budget Development

- Revenues
- ► Expenditures

## Compile ideas by site

## Governor's Sustainable Future Website

http://bit.ly/AlaskaConversationBuildingSustainableFuture

Send summary to <u>nbates@kpbsd.org</u>



## Thank you for participating!





The mission of the Kenai Peninsula Borough School District is to develop productive, responsible citizens who are prepared to be successful in a dynamic world.